

Simple. Convenient. Secure.

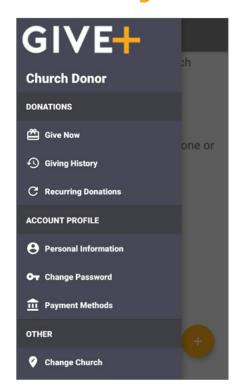
Creating a Give+ account provides additional convenience and security.

Create



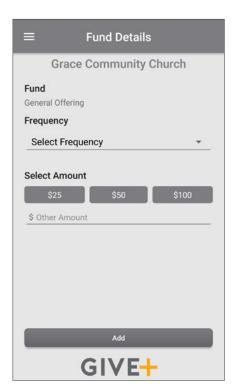
- It only takes a few minutes to create an account with an email address and password
- You'll have the option to log in using the Touch ID/Fingerprint feature or a PIN

Manage



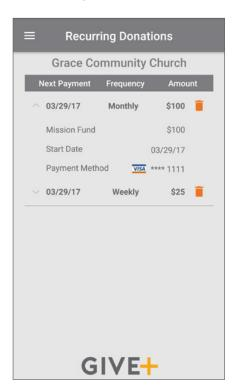
• Tap the menu icon to manage personal information, change password, review donations or update/add payment methods

Schedule



• Next time you donate, tap Select Frequency to create a recurring weekly, bi-weekly, monthly or annual donation to the fund(s) of your choice **Note:** Your church determines frequency options

3) Submit



- From the menu, go to Recurring Donations to view or delete any scheduled donation made through the Give+ app
- Or, select Giving History to review your past Give+ donations





